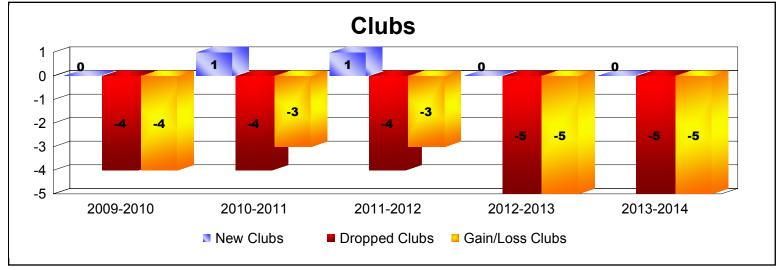
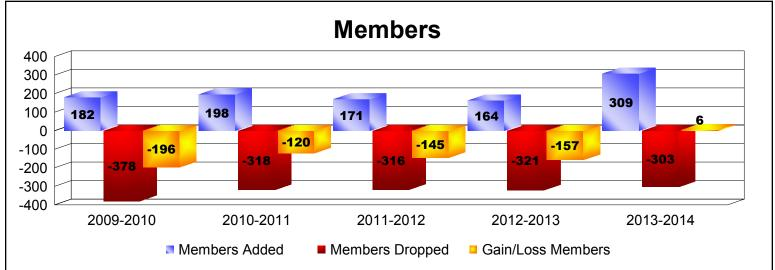
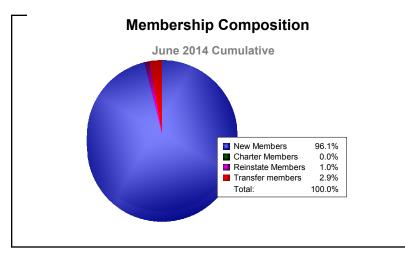
District 335 A

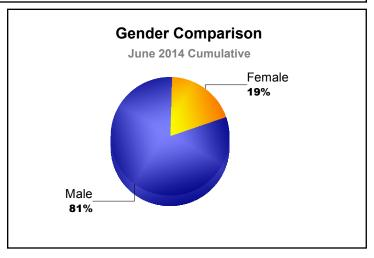
As of June 2014 Cumulative

Year	New Clubs	Dropped Clubs	Gain/ Loss Clubs	New Members	Charter Members	Reinstate Members	Transfer Members	Total Member Added	Total Members Dropped	Gain/ Loss Members
2009-2010	0	-4	-4	139	0	5	38	182	-378	-196
2010-2011	1	-4	-3	145	21	4	28	198	-318	-120
2011-2012	1	-4	-3	139	20	3	9	171	-316	-145
2012-2013	0	-5	-5	131	0	16	17	164	-321	-157
2013-2014	0	-5	-5	297	0	3	9	309	-303	6
Average	0	-4	-4	170	8	6	20	205	-327	-122









MBR0065 Page 1 of 1 9/2/2014 12:30:42PM